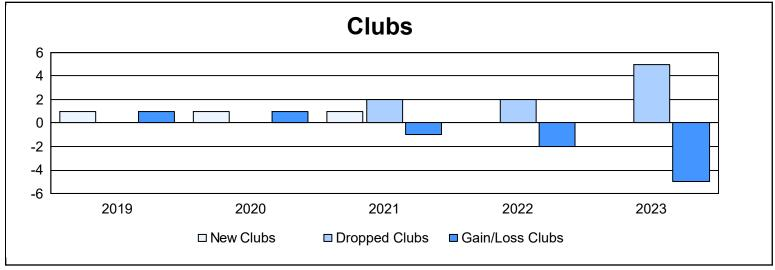
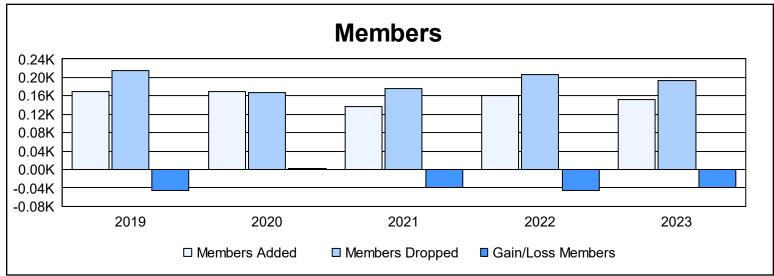
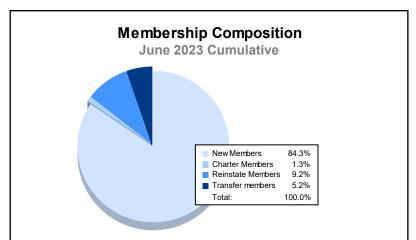
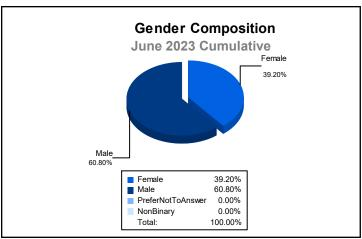
District 2 A3 As of June 2023 Cumulative

Year	New Clubs	Dropped Clubs	Gain/ Loss Clubs	New Members	Charter Members	Reinstate Members	Transfer Members	Total Member Added	Total Members Dropped	Gain/ Loss Members
2018-2019	1	0	1	106	46	8	10	170	216	-46
2019-2020	1	0	1	118	31	5	16	170	168	2
2020-2021	1	2	-1	95	23	3	15	136	175	-39
2021-2022	0	2	-2	129	7	13	12	161	206	-45
2022-2023	0	5	-5	129	2	14	8	153	193	-40
Average	1	2	-1	115	22	9	12	158	192	-34









MBR0065 Page 2 of 2 5/10/2024 0:26:58PM